

Ste. 200 **GRADUATION AND EMPLOYMENT CHART** You must SAVE the G&E form to calculate totals Save Cancel Complete Diagnostic Medical Sonographer (DMS) Approved Program Title Program Code: Credential Diploma Report Date: 7/2023 Program Length in Months: 1/2020 End Date: 12/2020 Beginning Date: Is this chart for a satellite location? O Yes O No Is this chart for a program offered 100% via Distance Education? O Yes O No REPORTING PERIOD Class Start Date (eg 01/21): 01/20 02/20 03/20 04/20 05/20 06/20 07/20 08/20 09/20 10/20 11/20 12/20 Total % Number Started: O O ი 37% Transfers to Another Program/Cohort: Transfers from Another Program/Cohort: 0% Total Starts (+/- Transfers): Jnavailable for Graduation: 🥨 Students Available For Graduation: 100% 67% Withdrawn/Terminated Students: Graduates within 150% Program Length: n 33% 33% **GRADUATION RATE 0%** 0% 0% 0% 0% 0% 0% 0% 0% 33% 0% 0% Graduates - Further Education: Graduates - Unavailable for Employment: 🥨 0% Graduates - Available for Employment: 100% Graduates - Employed in Field: % **EMPLOYMENT RATE 0%** 0% 0% 0% 0% 0% 0% 0% 0% % 0% 0% % 25% Graduates - Unrelated Occupation: Graduates - Unemployed: 0% 0% Graduates - Unknown: Non-Graduated Students Who Obtained 0% **Training Related Employment Employment Rate with** 75% 0% 0% 0% 0% 0% 0% 0% 0% 0% 0% % Non-Graduated Employed Students LICENSURE / CERTIFICATION EXAMINATION PASS RATES CHART Licensure / Certification Name: 1. Class Start Date: 01/20 02/20 03/20 04/20 05/20 06/20 07/20 08/20 09/20 10/20 11/20 12/20 2. Number of Graduates: 3. # of Graduates Taking Exam: 4. # of Graduates Passing Exam: 5. Percentage of Grads Passing Exam: Avg. Licensure / Certification Examination Agency Rate: Save Cancel




City: Chicago State: IL Zip: **60606** Address1: Randolph St., Ste. 200 **GRADUATION AND EMPLOYMENT CHART** You must SAVE the G&E form to calculate totals Save Cancel Complete Dialysis Technologist with Phlebotomy Technician Approved Program Title Program Code: Credential Diploma Report Date: 7/2023 Program Length in Months: 1/2021 End Date: 12/2021 Beginning Date: Is this chart for a satellite location? O Yes O No Is this chart for a program offered 100% via Distance Education? O Yes O No REPORTING PERIOD Class Start Date (eg 01/21): 01/21 02/21 03/21 04/21 05/21 06/21 07/21 08/21 09/21 10/21 11/21 12/21 Total % Number Started: O O ი 0% Transfers to Another Program/Cohort: Transfers from Another Program/Cohort: 0% Total Starts (+/- Transfers): Jnavailable for Graduation: 🥨 Students Available For Graduation: 100% Withdrawn/Terminated Students: 75% Graduates within 150% Program Length: n 25% 25% **GRADUATION RATE 0%** 0% 0% 0% 0% 20% 0% 0% 0% 33% 0% 0% Graduates - Further Education: Graduates - Unavailable for Employment: 0% Graduates - Available for Employment: 100% Graduates - Employed in Field: 100% **EMPLOYMENT RATE 0%** 0% 0% 0% 0% 100% 0% 0% 0% 100% 0% 0% 100% Graduates - Unrelated Occupation: 0% Graduates - Unemployed: 0% 0% Graduates - Unknown: Non-Graduated Students Who Obtained 0% **Training Related Employment Employment Rate with** 0% 0% 0% 0% 0% 100% 0% 0% 100% 0% 100% Non-Graduated Employed Students LICENSURE / CERTIFICATION EXAMINATION PASS RATES CHART Licensure / Certification Name: 1. Class Start Date: 01/21 02/21 03/21 04/21 05/21 06/21 07/21 08/21 09/21 10/21 11/21 12/21 2. Number of Graduates: 3. # of Graduates Taking Exam: 4. # of Graduates Passing Exam: 5. Percentage of Grads Passing Exam: Avg. Licensure / Certification Examination Agency Rate: Save Cancel

Save

Cancel



Ste. 200 **GRADUATION AND EMPLOYMENT CHART** You must SAVE the G&E form to calculate totals Save Cancel ✓ Complete Echocardiography/Noninvasive Cardiovascular Sonographer (NICVS) Approved Program Title Program Code: Credential Diploma Report Date: 7/2023 Program Length in Months: 1/2020 End Date: 12/2020 Beginning Date: Is this chart for a satellite location? O Yes O No Is this chart for a program offered 100% via Distance Education? O Yes O No REPORTING PERIOD Class Start Date (eg 01/21): 01/20 02/20 03/20 04/20 05/20 06/20 07/20 08/20 09/20 10/20 11/20 12/20 Total % Number Started: O O ი 8% Transfers to Another Program/Cohort: Transfers from Another Program/Cohort: 0% Total Starts (+/- Transfers): Jnavailable for Graduation: 🥨 Students Available For Graduation: 100% 64% Withdrawn/Terminated Students: Graduates within 150% Program Length: n 36% **GRADUATION RATE 0%** 0% 0% 0% 0% 0% 0% 0% 0% 36% 0% 0% 36% Graduates - Further Education: Graduates - Unavailable for Employment: 🥨 0% Graduates - Available for Employment: 100% Graduates - Employed in Field: % **EMPLOYMENT RATE 0%** 0% 0% 0% 0% 0% 0% 0% 0% % 0% 0% % Graduates - Unrelated Occupation: 0% Graduates - Unemployed: 0% 25% Graduates - Unknown: Non-Graduated Students Who Obtained 0% **Training Related Employment Employment Rate with** 0% 0% 75% 0% 0% 0% 0% 0% 0% 0% 0% % Non-Graduated Employed Students LICENSURE / CERTIFICATION EXAMINATION PASS RATES CHART Licensure / Certification Name: 1. Class Start Date: 01/20 02/20 03/20 04/20 05/20 06/20 07/20 08/20 09/20 10/20 11/20 12/20 2. Number of Graduates: 3. # of Graduates Taking Exam: 4. # of Graduates Passing Exam: 5. Percentage of Grads Passing Exam: Avg. Licensure / Certification Examination Agency Rate:



			GR	ADUATI	ON AND	EMPLOY	MENT C	HART						
			You m	ust SAV	E the G&	E form t	o calcula	te totals	3					
Cancel										✓ Comple	ete	Sa	ve	
Approved Program Title:	Logistic	s, Warehous	ing, and Su	upply Chair	n Managem	ent								
Program Code:	1099													
Credential:	AAS						1						1	
Report Date:	7/2023		Program	Length in	Months:		21							
Beginning Date:	9/2019		End Dat	e:			8/2020							
Is this chart for a satellite location?	?													
Is this chart for a program offered 100% via Distance	Educatio	n? O Yes	⊙ No 🧐		REPORTI	NC DED	OD.							
					KEPUKII	NG PEK	UD							
Class Start Date (eg 01/21):													Total	%
Number Started:													0	
Transfers to Another Program/Cohort:													0	0%
Transfers from Another Program/Cohort:													0	0%
Total Starts (+/- Transfers):	0	0	0	0	0	0	0	0	0	0	0	0	0	
Unavailable for Graduation:													0	0%
Students Available For Graduation:	0	0	0	0	0	0	0	0	0	0	0	0	0	0%
Withdrawn/Terminated Students:													0	0%
Graduates within 150% Program Length:	0	0	0	0	0	0	0	0	0	0	0	0	0	0%
GRADUATION RATE	0%	0%	0%	0%	0%	0%	0%	0%	0%	0%	0%	0%		0%
Graduates - Further Education:													0	0%
Graduates - Unavailable for Employment:													o	0%
Graduates - Available for Employment:	0	0	0	0	0	0	0	0	0	0	0	0	0	0%
Graduates - Employed in Field:													0	0%
				0	0	0		0		0	0	0	•	
EMPLOYMENT RATE	U%	0%	0%	0%	0%	0%	0%	0%	0%	0%	0%	0%	-	0%
Graduates - Unrelated Occupation:													0	0%
Graduates - Unemployed:													0	0%
Graduates - Unknown:													0	0%
Non-Graduated Students Who Obtained Training Related Employment													0	0%
Employment Rate with Non-Graduated Employed Students	0%	0%	0%	0%	0%	0%	0%	0%	0%	0%	0%	0%		0%
		LICENS	URE / C	ERTIFIC	ATION E	XAMINA	TION PA	SS RATE	ES CHAR	T				
Licensure / Certification Name:			1	· ·	Tr.	1	-	-		-				
1. Class Start Date:														
2. Number of Graduates:													0	-
3. # of Graduates Taking Exam:													0	
4. # of Graduates Passing Exam:													0	
5. Percentage of Grads Passing Exam:	0	0	0	0	0	0	0	0	0	0	0	0	0	Avg.
Licensure / Certification Examination Agency Rate:													0	0
Cancel												Sa	/0	


			GRA	DUATIO	N AND E	MPLOYM	ENT CH	ART						
			You mu	st SAVE	the G&E	form to	calculat	e totals						
Cancel									V	Complete		Sa	ive	
Approved Program Title:	Medical As	ssisting with	Phleboton	ny Technicia	an									
Program Code:	124													
Credential:	Diploma													
Report Date:	7/2023		Program L	ength in M	onths: 🥨		10							
Beginning Date:	1/2021		End Date:				12/2021							
s this chart for a satellite location? Yes O No														
s this chart for a program offered 100% via Distance	Education?	O Yes	🗿 No 🥨											
				RE	PORTIN	IG PERIO	D							
Class Start Date (eg 01/21):	01/21	02/21	03/21	04/21	05/21	06/21	07/21	08/21	09/21	10/21	11/21	12/21	Total	%
Number Started:	0	0	0	0	0	9	0	0	11	0	0	0	20	
Transfers to Another Program/Cohort:	0	0	0	0	0	0	0	0	4	0	0	0	4	20%
Transfers from Another Program/Cohort:	0	0	0	0	0	0	0	0	0	0	0	0	0	0%
Total Starts (+/- Transfers):	0	0	0	0	0	9	0	0	7	0	0	0	16	
Jnavailable for Graduation:	0	0	0	0	0	0	0	0	0	0	0	0	0	0%
Students Available For Graduation:	0	0	0	0	0	9	0	0	7	0	0	0	16	100%
Withdrawn/Terminated Students:	0	0	0	0	0	5	0	0	5	0	0	0	10	63%
Graduates within 150% Program Length:	0	0	0	0	0	4	0	0	2	0	0	0	6	38%
GRADUATION RATE		0%	0%	0%	0%	44%	0%	0%	29%	0%	0%	0%	0	38%
Graduates - Further Education:	0	0	0	0	0	0	0	0	0	0	0	0	0	0%
Graduates - Unavailable for Employment:	0	0	0	0	0	0	0	0	0	0	0	0	0	0%
Graduates - Available for Employment:	0	0	0	0	0	4	0	0	2	0	0	0	6	100%
Graduates - Employed in Field:	0	0	0	0	0	2	0	0	2	0	0	0	4	67%
EMPLOYMENT RATE	0%	0%	0%	0%	0%	50%	0%	0%	100%	0%	0%	0%		67%
Graduates - Unrelated Occupation:	0	0	0	0	0	0	0	0	0	0	0	0	0	0%
Graduates - Unemployed:	0	0	0	0	0	0	0	0	0	0	0	0	0	0%
Graduates - Unknown:	0	0	0	0	0	2	0	0	0	0	0	0	2	33%
Non-Graduated Students Who Obtained Training Related Employment		0	0	0	0	0	0	0	0	0	0	0	0	0%
Employment Rate with Non-Graduated Employed Students	0%	0%	0%	0%	0%	50%	0%	0%	100%	0%	0%	0%		67%
inggroup / Contification News	L	ICENSU	RE / CEI	RTIFICA	TION EX	AMINAT	ION PAS	S RATES	CHART					
icensure / Certification Name: Class Start Date:	01/21	02/21	03/21	04/21	05/21	06/21	07/21	08/21	09/21	10/21	11/21	12/21		
. Number of Graduates:	0	0	0	0	0	4	0	1	2	0	0	0	6	
. # of Graduates Taking Exam:	0	0	0	0	0	0	0	0	0	0	0	0	o	
. # of Graduates Passing Exam:	0	0	0	0	0	0	0	0	0	0	0	0	0	
5. Percentage of Grads Passing Exam:	0	0	0	0	0	0	0	0	0	0	0	0	0	Avg.
icensure / Certification Examination Agency Rate:	0	0	0	0	0	0	0	0	0	0	0	0	0	0
decribate / certification Examination rigericy reace.	II.													




GRADUATION AND EMPLOYMENT CHART You must SAVE the G&E form to calculate totals Save Cancel Complete Surgical Technologist Approved Program Title Program Code: Credential Diploma Report Date: 7/2023 Program Length in Months: 7/2020 End Date: 6/2021 Beginning Date: Is this chart for a satellite location? O Yes O No Is this chart for a program offered 100% via Distance Education? O Yes O No REPORTING PERIOD Class Start Date (eg 01/21): 07/20 08/20 09/20 10/20 11/20 12/20 01/21 02/21 03/21 04/21 05/21 06/21 Total % Number Started: O O ი 0% Transfers to Another Program/Cohort: Transfers from Another Program/Cohort: 0% Total Starts (+/- Transfers): Jnavailable for Graduation: 🥨 Students Available For Graduation: 100% Withdrawn/Terminated Students: 71% Graduates within 150% Program Length: n 29% % **GRADUATION RATE 0%** 0% 0% 13% 0% 0% 0% 0% 0% 0% 0% 29% Graduates - Further Education: Graduates - Unavailable for Employment: 0% Graduates - Available for Employment: 100% Graduates - Employed in Field: 100% **EMPLOYMENT RATE 0%** 0% 0% 100% 0% 0% 0% 0% 100% 0% 0% 0% 100% Graduates - Unrelated Occupation: 0% Graduates - Unemployed: 0% 0% Graduates - Unknown: Non-Graduated Students Who Obtained 0% **Training Related Employment Employment Rate with** 0% 0% 0% 0% % 0% 0% 0% 100% 0% 0% 100% Non-Graduated Employed Students LICENSURE / CERTIFICATION EXAMINATION PASS RATES CHART Licensure / Certification Name: 1. Class Start Date: 07/20 08/20 09/20 10/20 11/20 12/20 01/21 02/21 03/21 04/21 05/21 06/21 2. Number of Graduates: 3. # of Graduates Taking Exam: 4. # of Graduates Passing Exam: 5. Percentage of Grads Passing Exam: Avg. Licensure / Certification Examination Agency Rate: Save Cancel




GRADUATION AND EMPLOYMENT CHART You must SAVE the G&E form to calculate totals Save Cancel Complete Surgical Technologist Approved Program Title Program Code: Credential Diploma Report Date: 7/2023 Program Length in Months: 7/2020 End Date: 6/2021 Beginning Date: Is this chart for a satellite location? O Yes O No Is this chart for a program offered 100% via Distance Education? O Yes O No REPORTING PERIOD Class Start Date (eg 01/21): 07/20 08/20 09/20 10/20 11/20 12/20 01/21 02/21 03/21 04/21 05/21 06/21 Total % Number Started: O O ი 0% Transfers to Another Program/Cohort: Transfers from Another Program/Cohort: 0% Total Starts (+/- Transfers): Jnavailable for Graduation: 🥨 Students Available For Graduation: 100% Withdrawn/Terminated Students: 71% Graduates within 150% Program Length: n 29% % **GRADUATION RATE 0%** 0% 0% 13% 0% 0% 0% 0% 0% 0% 0% 29% Graduates - Further Education: Graduates - Unavailable for Employment: 0% Graduates - Available for Employment: 100% Graduates - Employed in Field: 100% **EMPLOYMENT RATE 0%** 0% 0% 100% 0% 0% 0% 0% 100% 0% 0% 0% 100% Graduates - Unrelated Occupation: 0% Graduates - Unemployed: 0% 0% Graduates - Unknown: Non-Graduated Students Who Obtained 0% **Training Related Employment Employment Rate with** 0% 0% 0% 0% % 0% 0% 0% 100% 0% 0% 100% Non-Graduated Employed Students LICENSURE / CERTIFICATION EXAMINATION PASS RATES CHART Licensure / Certification Name: 1. Class Start Date: 07/20 08/20 09/20 10/20 11/20 12/20 01/21 02/21 03/21 04/21 05/21 06/21 2. Number of Graduates: 3. # of Graduates Taking Exam: 4. # of Graduates Passing Exam: 5. Percentage of Grads Passing Exam: Avg. Licensure / Certification Examination Agency Rate: Save Cancel




						RETEN	ITION CH	ART									
	Cancel							<mark>✓</mark> Co	mplete				Save				
App	proved Program Title	Advanced Di	iploma in Vascular Sonog	raphy Tech	nnologist												
Prog	gram Code	164											· ·				
Cred	dential	Diploma															
Rep	ort Date	7/2023	Program Length in Mo	nths: 🕐			14										
Coh	ort Start Date help	9/2022	Cohort End Date:			5	5/2023										
	or-					REPOR	TING PER	IOD									
1	Cohort Start Date (e.g. 01/21)															Tota	al %
	Percentage of Program (as of Report Date	0%	0%	0%	0%	0%	0%	0%	0%	0%	0%	0%	0%		
3	Percentage of Program I	Remaining	as of Report Date	100%	100%	100%	100%	100%	100%	100%	100%	100%	100%	100%	100%	Ì	
4	Number Started															0	
5	Transfers to Another Program															0	c
6	Transfers from Another Program															0	0
7	Total Starts (+/- Transfers)			0	0	0	0	0	0	0	0	0	0	0	0	0	Ī
8	Unavailable for Retention															o	0
9	Students Available For Reten	tion		0	0	0	0	0	0	0	0	0	0	0	0	0	C
10	Withdrawn/Terminated Students															0	0
11	Total Retained Students			0	0	0	0	0	0	0	0	0	0	0	0	0	C
12		(Cohort Retention Rate	0%	0%	0%	0%	0%	0%	0%	0%	0%	0%	0%	0%		C
13	Percer	ntage of Pr	ogram Completed	15%	25%	50%	75%	1									
14	Total Students Retained			0	0	0	0										
15	Total Students			0	0	0	0										
16		Pro	gram Retention Rates	0%	0%	0%	0%										_
	Cancel												Save				_




						RETEN	ITION CHA	ART									
	Cancel							<mark>✓</mark> Co	mplete				Save				
Appr	oved Program Title	Computed To	mography Technologist														
Prog	ram Code	170															
Cred	ential	Diploma															
Repo	ort Date	7/2023	Program Length in Mo	nths: 🕡			10										
Coho	ort Start Date help	12/2022	Cohort End Date:			6	5/2023										
		!	1			REPOR	TING PER	IOD									
1 (Cohort Start Date (e.g. 01/21)															Tota	al %
	Percentage of Program C		as of Report Date	0%	0%	0%	0%	0%	0%	0%	0%	0%	0%	0%	0%	Ī	
3	Percentage of Program R	emaining a	as of Report Date	100%	100%	100%	100%	100%	100%	100%	100%	100%	100%	100%	100%	Ť	
H	Number Started		•													0	
5	Transfers to Another Program															0	0%
6	Transfers from Another Program															0	0%
7	Total Starts (+/- Transfers)			0	0	0	0	0	0	0	0	0	0	0	0	0	T
8 1	Unavailable for Retention															0	0%
9	Students Available For Retent	ion		0	0	0	0	0	0	0	0	0	0	0	0	0	0%
10	Withdrawn/Terminated Students															0	0%
11	Total Retained Students			0	0	0	0	0	0	0	0	0	0	0	0	0	0%
12		Co	ohort Retention Rate	_	0%	0%	0%	0%	0%	0%	0%	0%	0%	0%	0%		0%
13	Percen		ogram Completed		25%	50%		1	11	1	1	11	1			-11	
14	Total Students Retained		<u> </u>	0	0	0	0	Ī									
15	Total Students			0	0	0	0	1									
16		Prog	ram Retention Rates	0%	0%	0%	0%										
	Cancel												Save				-




					RETEN	NTION CH	IART									
Cancel							<u>~</u> (Complete				Sav	е			
Approved Program Title	Diagnostic	: Medical Sonography														
Program Code	164											,,				
Credential	AAS															
Report Date	7/2023	Program Length in Mor	nths: 💜		Ŀ	18										
Cohort Start Date help	6/2022	Cohort End Date:			5,	/2023										
70	.10				REPOR	TING PE	RIOD									
Cohort Start Date (e.g. 01	./21) 🕡		06/22	07/22	08/22	09/22	10/22	11/22	12/22	01/23	02/23	03/23	04/23	05/23	Total	ı %
Percentage of Prog		d as of Report Date	73 %	68%	62%	56%	51%	45%	39%	34%	28%	23%	17 %	11%		
3 Percentage of Prog	ram Remaining	g as of Report Date	27%	32%	38%	44%	49%	55%	61%	66%	72%	77%	83%	89%	Ī	
4 Number Started			0	0	0	0	8	0	0	0	0	0	4	0	12	I
5 Transfers to Another Prog	ram		0	0	0	0	0	0	0	0	0	0	0	0	0	0%
6 Transfers from Another Pr	ogram		0	0	0	0	0	0	0	0	0	0	0	0	0	0%
7 Total Starts (+/- Trans	fers)		0	0	0	0	8	0	0	0	0	0	4	0	12	
8 Unavailable for Retention			0	0	0	0	0	0	0	0	0	0	0	0	0	0%
9 Students Available For	Retention		0	0	0	0	8	0	0	0	0	0	4	0	12	100
10 Withdrawn/Terminated St	udents		0	0	0	0	0	0	0	0	0	0	0	0	0	0%
11 Total Retained Studen	rs.		0	0	0	0	8	0	0	0	0	0	4	0	12	100
12	<u> </u>	Cohort Retention Rate	0%	0%	0%	0%	100%	0%	0%	0%	0%	0%	-	0%		100
_		rogram Completed		25%	50%	75%	100%	0 70		J 70	V 70	U 70		U 70		
14 Total Students Retained			12	8	8	0										
15 Total Students			12	8	8	0	1									
16	Pro	ogram Retention Rates	100%	100%	100%	0%										_
Cancel												Sav				




						RETEN	NTION CH	ART									
	Cancel							✓ Cor	mplete				Save				
App	proved Program Title	Information	Systems and Cybersecui	rity Manag	ement												
Prog	gram Code	1535											,,				
Cred	dential	AAS				7/-											
Rep	oort Date	7/2023	Program Length in Mon	ths: 🕐			21										
Coh	nort Start Date help	4/2022	Cohort End Date:			4	/2023										
			J!			REPOR	RTING PER	IOD	'								
1	Cohort Start Date (e.g. 01/21))														Tota	ıl %
	Percentage of Program C		as of Report Date	0%	0%	0%	0%	0%	0%	0%	0%	0%	0%	0%	0%	Ī	
3	Percentage of Program R	emaining	as of Report Date	100%	100%	100	100 %	100%	100%	100%	100%	100%	100%	100%	100%	Ī	
4	Number Started															0	
5	Transfers to Another Program															0	0%
6	Transfers from Another Program															0	0%
7	Total Starts (+/- Transfers)			0	0	0	0	0	0	0	0	0	0	0	0	0	
8	Unavailable for Retention															0	0%
9	Students Available For Retenti	on		0	0	0	0	0	0	0	0	0	0	0	0	0	0%
10	Withdrawn/Terminated Students															0	0%
11	Total Retained Students			0	0	0	0	0	0	0	0	0	0	0	0	0	0%
12		(Cohort Retention Rate	0%	0%	0%	0%	0%	0%	0%	0%	0%	0%	0%	0%	İ	0%
13	Percen	tage of Pi	rogram Completed	15%	25%	50%	75%										
14	Total Students Retained			0	0	0	0										
15	Total Students			0	0	0	0										
16		Pro	gram Retention Rates	0%	0%	0%	0%										
	Cancel												Save				-




						RETEN	ITION CH	IART									
	Cancel							~	Complete			[Sav	е			
Арр	roved Program Title	Magnetic Res	onance Imaging														
Prog	gram Code	170															
Cred	dential	Diploma															
Rep	ort Date	7/2023	Program Length in Mo	onths: 💜			20										
Coh	ort Start Date help	4/2022	Cohort End Date:	ı		4	/2023										
			Л			REPOR	TING PE	RIOD	"								
1	Cohort Start Date (e.g. 01/21))		04/22	05/22	06/22	07/22	08/22	09/22	10/22	11/22	12/22	01/23	02/23	03/23	Total	%
	Percentage of Program Co		s of Report Date	76 %	71%	66%	61%	56%	50%	45%	40%	35%	30%	25%	20%		
3	Percentage of Program R	emaining a	s of Report Date	24%	29%	34%	39%	44%	50%	55%	60%	65%	70%	75%	80%		
4	Number Started						0	0	0	21	0	0	0	0	0	21	
5	Transfers to Another Program			0	0	0	0	0	0	0	0	0	0	0	0	0	0%
6	Transfers from Another Program			0	0	0	0	0	0	0	0	0	0	0	0	0	0%
7	Total Starts (+/- Transfers)			0	0	0	0	0	0	21	0	0	0	0	0	21	
8	Unavailable for Retention			0	0	0	0	0	0	0	0	0	0	0	0	0	0%
9	Students Available For Retenti	on		0	0	0	0	0	0	21	0	0	0	0	0	21	100
10	Withdrawn/Terminated Students			0	0	0	0	0	0	6	0	0	0	0	0	6	29%
11	Total Retained Students			0	0	0	0	0	0	15	0	0	0	0	0	15	71%
12		Co	hort Retention Rate	0%	0%	0%	0%	0%	0%	71%	0%	0%	0%	0%	0%		71%
13	Percent	tage of Pro	gram Completed	15%	25%	50%	75%										
14	Total Students Retained			15	15	0	0										
15	Total Students			21	21	0	0										
16		Progr	am Retention Rates	71%	71%	0%	0%										1
=	Cancel												Sav	0			




						RETEN	NTION CH	IART									
	Cancel							✓ (Complete				Save	е			
۱pp	roved Program Title	Magnetic Re	esonance Imaging (MRI)	Technology	/												
ro	gram Code	170															
Cred	dential	AAS															
Rep	ort Date	7/2023	Program Length in Mor	ıths: 🕐			20										
Coh	ort Start Date help	4/2022	Cohort End Date:			4,	/2023										
	·					REPOR	TING PE	RIOD	,,								
1	Cohort Start Date (e.g. 01/21)			04/22	05/22	06/22	07/22	08/22	09/22	10/22	11/22	12/22	01/23	02/23	03/23	Total	%
	Percentage of Program Co		as of Report Date	76%	71%	66%	61%	56%	50%	45%	40%	35%	30%	25%	20%		
3	Percentage of Program Re	emaining	as of Report Date	24%	29%	34%	39%	44%	50%	55%	60%	65%	70%	75%	80%		
4	Number Started			0	0	0	0	0	0	11	0	0	0	0	0	11	
5	Transfers to Another Program			0	0	0	0	0	0	0	0	0	0	0	0	0	0%
6	Transfers from Another Program			0	0	0	0	0	0	0	0	0	0	0	0	0	0%
7	Total Starts (+/- Transfers)			0	0	0	0	0	0	11	0	0	0	0	0	11	
8	Unavailable for Retention			0	0	0	0	0	0	0	0	0	0	0	0	0	0%
9	Students Available For Retention	on		0	0	0	0	0	0	11	0	0	0	0	0	11	100
10	Withdrawn/Terminated Students			0	0	0	0	0	0	1	0	0	0	0	0	1	9%
11	Total Retained Students			0	0	0	0	0	0	10	0	0	0	0	0	10	91%
12		c	ohort Retention Rate	_	0%	0%	0%	0%	0%	91%	0%	0%	0%	0%	0%	10	91%
13			ogram Completed		25%	50%	75%	70	U 70	J = 70	0 70	O 70	U 70	U 70	0 70		J = 7
-	Total Students Retained	age of Fit	og.am completed	10	10	0	0										
15	Total Students			11	11	0	0										
16		Prog	ram Retention Rates	91%	91%	0%	0%										
Ē	Cancel												Save				



						RETEN	ITION CH	ART									
	Cancel							<mark>✓</mark> Co	omplete				Save				
\ppr	roved Program Title	Mammograp	ohy Technologist														
rogi	ram Code	170															
red	lential	Diploma															
lepo	ort Date	7/2023	Program Length in Mo	nths: 💜			10										
Coho	ort Start Date help	12/2022	Cohort End Date:			6	5/2023										
		-11				REPOR	TING PER	IOD									
1 (Cohort Start Date (e.g. 01/21)	2)														Tota	ı %
	Percentage of Program (as of Report Date	0%	0%	0%	0%	0%	0%	0%	0%	0%	0%	0%	0%	Ī	
3	Percentage of Program I	Remaining	as of Report Date	100%	100%	100%	6 100%	100%	100%	100%	100%	100%	100%	100%	100%	Ī	
4 1	Number Started															0	
5 7	Transfers to Another Program															0	0%
6 7	Transfers from Another Program															0	0%
7 1	Total Starts (+/- Transfers)			0	0	0	0	0	0	0	0	0	0	0	0	0	Ī
8 (Unavailable for Retention															0	0%
9	Students Available For Reten	tion		0	0	0	0	0	0	0	0	0	0	0	0	0	0%
10 ١	Withdrawn/Terminated Students															0	0%
11	Total Retained Students			0	0	0	0	0	0	0	0	0	0	0	0	0	0%
12		(Cohort Retention Rate	0%	0%	0%	0%	0%	0%	0%	0%	0%	0%	0%	0%		0%
13	Percer	ntage of Pi	rogram Completed	15%	25%	50%	75%										
14	Total Students Retained			0	0	0	0										
15	Total Students			0	0	0	0	7									
16		Pro	gram Retention Rates	0%	0%	0%	0%	<u> </u>									_
	Cancel												Save				=



						RETEN	ITION CH	IART									
	Cancel							<u>~</u> (Complete			[Sav	е			
Appro	oved Program Title	Radiologic Te	chnologist														
Progr	ram Code	160															
Crede	ential	Diploma															
Repo	ort Date	7/2023	Program Length in Mo	onths: 💜			20										
Coho	ort Start Date help	4/2022	Cohort End Date:			4	/2023										
			Л.			REPOR	TING PE	RIOD									
1 (Cohort Start Date (e.g. 01/21)			04/22	05/22	06/22	07/22	08/22	09/22	10/22	11/22	12/22	01/23	02/23	03/23	Total	%
	Percentage of Program C		s of Report Date	76%	71%	66%	61%	56%	50%	45%	40%	35%	30%	25%	20%		
3	Percentage of Program R	emaining a	s of Report Date	24%	29%	34%	39%	44%	50%	55%	60%	65%	70%	75%	80%		
4 N	Number Started		0	0	0	0	0	0	23	0	0	0	0	0	23		
5 1	Transfers to Another Program			0	0	0	0	0	0	0	0	0	0	0	0	0	0%
6 1	Transfers from Another Program			0	0	0	0	0	0	0	0	0	0	0	0	0	0%
7 1	Total Starts (+/- Transfers)			0	0	0	0	0	0	23	0	0	0	0	0	23	
8 (Unavailable for Retention			0	0	0	0	0	0	0	0	0	0	0	0	0	0%
9	Students Available For Retent	ion		0	0	0	0	0	0	23	0	0	0	0	0	23	100
10 V	Withdrawn/Terminated Students			0	0	0	0	0	0	6	0	0	0	0	0	6	26%
11 7	Total Retained Students			0	0	0	0	0	0	17	0	0	0	0	0	17	74%
12		Co	hort Retention Rate	0%	0%	0%	0%	0%	0%	74%	0%	0%	0%	0%	0%		74%
13	Percen	tage of Pro	gram Completed	15%	25%	50%	75%										
14 7	Total Students Retained			17	17	0	0										
15 7	Total Students			23	23	0	0										
16		Progr	am Retention Rates	74%	74%	0%	0%										
	Cancel											-	Sav				



Code al Date	Surgical Assi 166 Diploma 7/2023	stant					✓ Co					Save				
Code al Date	166 Diploma	stant					<u> </u>	mpiete				50.0				
al	Diploma															
Date	-															
	7/2023											Ĭ				
	.,	Program Length in Mo	nths: 🕐			12										
Start Date help	10/2022	Cohort End Date:			6	5/2023										
					REPOR	TING PER	IOD									
ort Start Date (e.g. 01/21))														Tota	I %
		as of Report Date	0%	0%	0%	0%	0%	0%	0%	0%	0%	0%	0%	0%		
rcentage of Program R	emaining	as of Report Date	100%	100%	100%	100%	100%	100%	100%	100%	100%	100%	100%	100%	Ī	
nber Started															0	
sfers to Another Program															0	0%
sfers from Another Program															0	0%
al Starts (+/- Transfers)			0	0	0	0	0	0	0	0	0	0	0	0	0	
vailable for Retention															0	0%
dents Available For Retenti	on		0	0	0	0	0	0	0	0	0	0	0	0	0	0%
ndrawn/Terminated Students															0	0%
al Retained Students			0	0	0	0	0	0	0	0	0	0	0	0	0	0%
	C	Cohort Retention Rate	0%	0%	0%	0%	0%	0%	0%	0%	0%	0%	0%	0%	Ï	0%
Percent	tage of Pr	ogram Completed	15%	25%	50%	75%										
l Students Retained			0	0	0	0										
l Students			0	0	0	0										
	Pro	gram Retention Rates	0%	0%	0%	0%										
Cancel												Save				=
re ni	centage of Program Cocentage of Program Rober Started sfers to Another Program sfers from Another Program starts (+/- Transfers) valiable for Retention dents Available For Retenti drawn/Terminated Students al Retained Students Percent Students Retained Students Students	centage of Program Remaining ber Started sfers to Another Program sfers from Another Program al Starts (+/- Transfers) valiable for Retention dents Available For Retention drawn/Terminated Students al Retained Students Percentage of Pr Students Retained Students Program	centage of Program Completed as of Report Date centage of Program Remaining as of Report Date ber Started sfers to Another Program sfers from Another Program al Starts (+/- Transfers) valiable for Retention dents Available For Retention drawn/Terminated Students Cohort Retention Rate Percentage of Program Completed Students Retained Students Program Retention Rates	centage of Program Completed as of Report Date 0% centage of Program Remaining as of Report Date 100% ber Started sfers to Another Program sfers from Another Program of Starts (+/- Transfers) of Another Program Completed of Another Program Complete	centage of Program Completed as of Report Date centage of Program Remaining as of Report Date ber Started ber Started sfers to Another Program sfers from Another Program all Starts (+/- Transfers) cents Available For Retention drawn/Terminated Students Cohort Retention Rate Students Retained Students Retained Students Retained Students Retained Students Program Retention Rates O O O O O O O O O O O O O	centage of Program Completed as of Report Date centage of Program Remaining as of Report Date ber Started ber Started sfers to Another Program sfers from Another Program all Starts (+/- Transfers) cents Available For Retention drawn/Terminated Students Cohort Retention Rate Percentage of Program Completed Students Retained Students Retained Students Retained Students Program Retention Rates O O O O O O O O O O O O O	Start Date (e.g. 01/21) Order Or	Centage of Program Completed as of Report Date 0% 0% 0% 0% 0% 0% 0% 0	Start Date (e.g. 01/21) Order Or	Start Date (e.g. 01/21) Order Or	Start Date (e.g. 01/21) Start Date (e.g.	Start Date (e.g. 01/21) Start Date (e.g.	Start Date (e.g. 01/21) Start Date (e.g.	Start Date (e.g. 01/21) Ward Wa	Start Date (e.g. 01/21) Start Date (e.g.	Start Date (e.g. 01/21) Start Date (e.g.